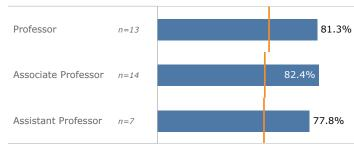


2023 COACHE FACULTY SATISFACTION SURVEY Candler School Of Theology Total Respondents: 34 Response Rate: 81.0%

ABOUT THE SURVEY

The Collaborative on Academic Careers in Higher Education (COACHE) *Faculty Job Satisfaction Survey* was administered to all Emory full-time faculty members in the spring of 2023 in partnership with COACHE. Approximately <u>38%</u> of Emory University faculty members completed the survey. However, **Emory's response rate excluding the School of Medicine is <u>55%</u>**. Emory's participation in COACHE advances strategic priorities relating to Pillars 1 and 2 of the *university strategic framework*, and it captures many of interests identified by faculty in the *Class & Labor II* report.

RESPONSE RATES (*with headcounts of respondents by self-identified group***)**



Response Rates by **Rank**

Response Rates by **Track**

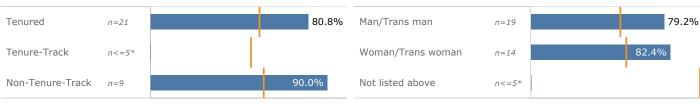
Response Rates by **Gender**

Asian or Asian-American

Black or African-American

Hispanic or Latino

White (non-Hispanic)



Notes:

***Results with 5 or less respondents have been redacted to maintain privacy of faculty** in accordance with the IRB guidelines set forth by COACHE and Harvard University. COACHE established the categories for race/ethnicity. Others is a grouping that includes respondents who identified as American Indian or Native Alaskan, Middle Eastern, Southwest Asian, or North African, Multiracial, Native Hawaiian or Pacific Islander or Other.

Prepared by the Office of Institutional Research & Decision Support

Response Rates by **Race/Ethnicity**

 $n < = 5^*$

n=7

 $n < = 5^*$

n = 23

70.0%

85.2%

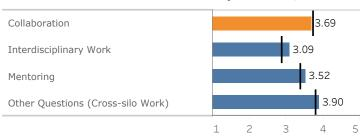
2023 COACHE FACULTY SATISFACTION SURVEY

Candler School Of Theology

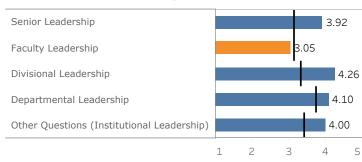
Nature of Work: 81% response rate

Research Service Teaching Other Questions (Nature of Work) 1 2 3 4 5


Cross-Silo Work and Mentorship: 79% response rate



Institutional Leadership: 79% response rate



Retention and Negotiation: 62% response rate



Tenure and Promotion: 60% response rate

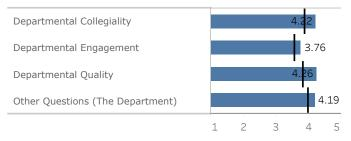


Resources and Support: 81% response rate

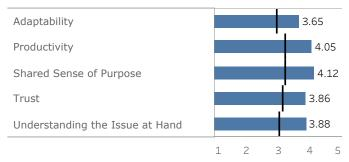


EMORY

The Department: 79% response rate



Shared Governance: 79% response rate



Appreciation and Recognition: 79% response rate



Greater or Equal to University

Less than University

Note: The black reference line stands for the average point of Unviersity.

Prepared by the Office of Institutional Research & Decision Support

2023 COACHE FACULTY SATISFACTION SURVEY

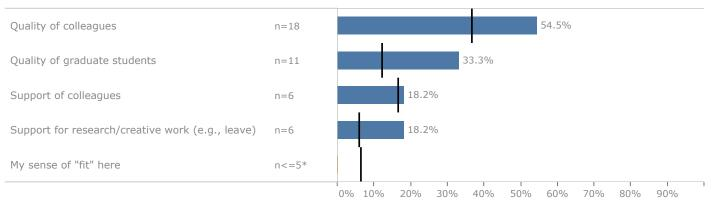
Candler School Of Theology



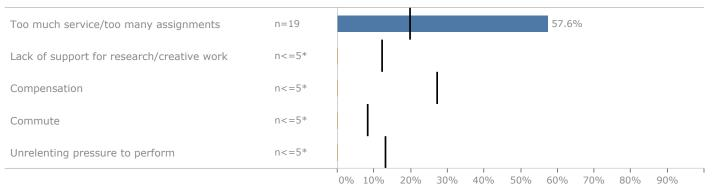
School University

Faculty were asked to identify the **Two best & worst aspects of working at Emory**. The bars show the **Top 5 responses** for each category and the lines show the university overall response.

TOP 5 **BEST** ASPECTS



TOP 5 WORST ASPECTS



Notes:

***Results with 5 or less respondents have been redacted to maintain privacy of faculty** in accordance with the IRB guidelines set forth by COACHE and Harvard University.

The **school** % are shown next to each bar. The black reference line stands for the average point of Unviersity. The **university** % in a black reference line do <u>not</u> include responses from School of Medicine faculty.

Prepared by the Office of Institutional Research & Decision Support